Morning Comment

AIB Treasury Economic Research Unit



Tuesday 17 December 2024 06:17 am

Sterling on the front-foot

There was a mixed mood on markets yesterday, amid a relatively quiet start to the week. The Euro Stoxx 50 registered a 0.4% decline. In contrast, the S&P 500 rose by 0.4%. On bond markets, US Treasury and German Bund yields were little changed. Meantime, UK Gilt yields moved circa 3bps higher.

Data-wise, the flash PMIs for December were released. In the Eurozone, the manufacturing PMI remained deep in contraction territory but the services PMI unexpectedly returned to expansion. In the UK, the services PMI printed ahead of the consensus and stayed above 50, while the manufacturing sector deteriorated and was below 50. Similarly, the US services PMI beat expectations and was firmly in expansion mode, while the manufacturing PMI performed worse than anticipated and stayed in contraction.

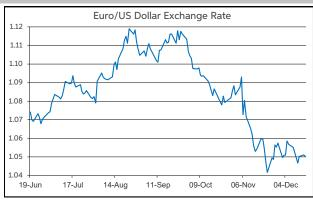
Currency-wise, sterling was holding a slightly firmer tone yesterday following the release of the UK PMI data. Elsewhere on currency markets, the euro and the yen remained under some downward pressure. Against this backdrop, sterling gained circa 0.5% versus the euro. In level terms, this is evidenced by EUR/GBP opening today back below the 83p threshold. EUR/USD is at the \$1.05 handle. GBP/USD is operating up in the top half of the \$1.26-1.27 range. At the same time, USD/JPY is just north of ¥154.

Already this morning UK labour market data have been released. The unemployment rate remained at 4.3% in October. However, average earnings growth accelerated to +5.2% y/y (vs. +4.6% f'cast). Sterling has been a touch firmer in early trading following the release. Later today, a raft of US data including industrial production and retail sales for November are due.

Daniel Noonan, Economist, AIB

Today's Opening FX Rates				
		% Change		
		Day *	End 2023	
EUR/USD	1.0502	-0.15	-4.84	
EUR/GBP	0.8285	-0.47	-4.42	
GBP/USD	1.2671	0.28	-0.46	
GBP/EUR	1.2063	0.47	4.62	
USD/JPY	154.06	0.26	9.22	
EUR/JPY	161.8	0.10	3.96	
* v Previous Day's European Open				
See Next Page for More Rates				

Opening Interest Rates						
		Money Market Sv			Swap Rates	5
	Base Rate	1-Mth	3-Mth	1-Yr	2-Yr	5-Yr
USD	4.63	4.37	4.35	4.19	4.35	4.22
EUR	3.15	2.87	2.84	2.38	2.19	2.17
GBP	4.75	4.67	4.61	4.36	4.42	4.21









All rates quoted are indicative market rates

See Next Page For More Rates & Charts

FX Spot Karl Cooke FX Options Mark Tuite Reuters AIBG.I Morning Comment John Fahey Shane Gargan O0353-1-7724018 Morning Comment john.j.fahey@aib.ie

Tuesday 17 December 2024 06:17 am

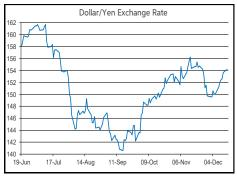
Opening Levels



Euro	
EUR/GBP	0.8285
EUR/USD	1.0502
EUR/JPY	161.8
EUR/SEK	11.4544
EUR/DKK	7.4585
EUR/NOK	11.7249
EUR/CHF	0.9401
EUR/AUD	1.6539
EUR/HKD	8.1598
EUR/CAD	1.498

Sterling			
GBP/EUR	1.2063		
GBP/USD	1.2671		
GBP/CAD	1.8074		
GBP/NZD	2.1985		
GBP/JPY	195.21		
GBP/SEK	13.8156		
GBP/DKK	8.9968		
GBP/NOK	14.1343		
GBP/CHF	1.1346		
GBP/AUD	1.9955		

Dollar				
USD/JPY	154.06			
USD/CAD	1.4265			
USD/CHF	0.8951			
USD/CNY	7.2848			
USD/BRL	6.1479			
USD/RUB	103.6			
USD/INR	84.915			
AUD/USD	0.6346			
NZD/USD	0.5761			



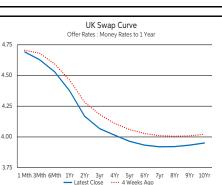
US Swap Curve Offer Rates : Money Rates to 1 Year

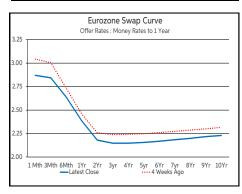
4.75

4.50

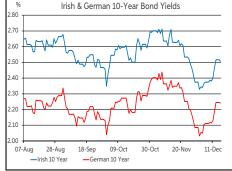
4.25







1 Mth 3Mth 6Mth 1Yr 2Yr 3yr 4Yr 5yr 6Yr 7yr 8Yr 9Yr 10Yr
— Latest Close ···· 4 Weeks Ago



	Debt	Markets		
	Change bps			
	Close	Day	4 Weeks	End 23
10 Year Yield %				
US	4.40	+0	-1	+54
Germany	2.24	-0	-13	+22
UK	4.44	+3	-2	+90
Ireland	2.54	-1	-14	+17
Belgium	2.84	+1	-10	+15
France	3.04	+1	-6	+49
Italy	3.40	+1	-17	-30
Spain	2.93	+1	-14	-6
Portugal	2.74	+3	-8	-5
Greece	3.09	+3	-16	+1
5 Year Swap %				
US	4.18	+2	+1	+39
Eurozone	2.16	-3	-8	-27
UK	4.20	+3	-7	+55
2 Year Swap %				
US	4.32	+1	+2	-2
Eurozone	2.18	-2	-7	-62
UK	4.41	+3	-8	+15
10 Year Governmer	nt Bond Spread	s to Benchr	nark bps	
Ireland	29	-1	-1	-5
Belgium	60	+1	+3	-6
France	80	+1	+7	+27
Italy	116	+1	-5	-52
Spain	69	+2	-1	-27
Portugal	50	+3	+5	-26
Greece	85	+4	-3	-20

Commodities					
		% Change			
	Close Day 4 Weeks End 23				
Brent Oil	73.91	-0.78	+0.83	-4.06	
West Texas Oil	71.65	-0.17	-1.90	-1.27	
Gold \$	2652.5	+0.16	+1.54	+28.60	

This publication is for information purposes and is not an invitation to deal. The information is believed to be reliable but is not guaranteed. Any expressions of opinions are subject to change without notice. This publication is not to be reproduced in whole or in part without prior permission. In the Republic of Ireland it is distributed by Allied Irish Banks, p.l.c. In the UK it is distributed by Allied Irish Banks, p.l.c. and Allied Irish Bank (GB). In Northern Ireland it is distributed by Allied Irish Bank (NI). In the United States of America it is distributed by Allied Irish Banks, p.l.c. Allied Irish Banks, p.l.c., incorporated in Northern Ireland. Registered Office 92 Ann Street, Belfast BT1 3HH. Registered Number NI018800. Authorised by the Prudential Regulation Authority and regulated by the Financial Conduct Authority and the Prudential Regulation Authority. In the United States of America, Allied Irish Banks, p.l.c., New York Branch, is a branch licensed by the New York State Department of Financial Services. Deposits and other investment products are not FDIC insured, they are not guaranteed by any bank and they may lose value. Please note that telephone calls may be recorded in line with market practice.